

# **Board of Education Informational Report**

## **MEMORANDUM**

Date:	10/24	10/24/2016							

To: Members of the Board of Education

Subject: Board and Superintendent Priority Metrics

Attached please find a number of the metrics for the Board and Superintendent Priorities from the 2015-16 school year.

This packet includes:

- 1) Passing Freshman English: targets not met
- 2) Entering 10<sup>th</sup> Grade on Track: all targets met
- 3) ACT: targets not set but improvement on all benchmarks
- 4) Competing Advanced Courses: all targets met
- 5) DIBELS: all targets met
- 6) Kindergarten Attendance: targets not met
- 7) Smarter Balanced English Language Arts: targets not met
- 8) Exclusionary Discipline: targets not met

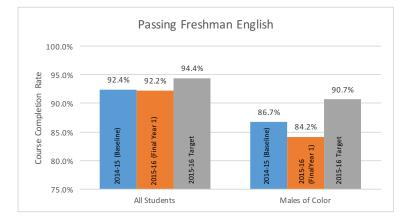
#### Portland Public Schools Board Priority Metrics: **Passing Freshman English** Baseline and 2015-16 Final Data

Priority: Each student prepared for life, college and career and to meaningfully contribute to their communities.

### Metric: Increase in percent of students passing freshman English.

Targets: 2015-16 2% point increase for all students and 4% point increase for males of color; 2016-17 2% point increase for all students and 4% point increase for males of color

	Stude	nts Passing	Freshman E	nglish		
	All Students		Males of Color			
Baseline	Year 1	Target	Baseline	Year 1	Target	
2014-15	2015-16	2015-16	2014-15	2015-16	2015-16	
92.4%	92.2%	94.4%	86.7%	84.2%	90.7%	



#### Portland Public Schools Board Priority Metrics: **Entering 10th Grade On Track** Baseline and 2015-16 Final Data

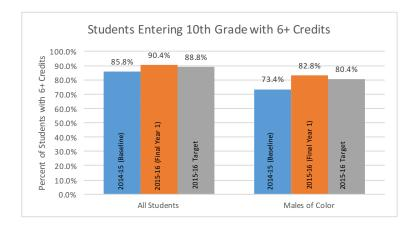
Priority: Each student prepared for life, college and career and to meaningfully contribute to their communities.

Metric: Increase percentage of students entering 10th grade on track to graduate (6 or more credits)

Targets: 2015-16 3% point increase for all students and 7% point increase for males of color; 2016-17 3% point increase for all students and 7% point increase for males of color

	Entering 10th Grade with 6 or More Credits										
	All Students		Males of Color								
Baseline	Year 1	Target	Baseline	Year 1	Target						
2014-15*	2015-16 2015-16		2014-15*	2015-16	2015-16						
85.8%	90.4%	88.8%	73.4%	82.8%	80.4%						

The annual measure for this metric is the ODE freshman on track definition.



#### Portland Public Schools Board Priority Metrics: **ACT** Baseline (Updated\*) and 2015-16 Final Data

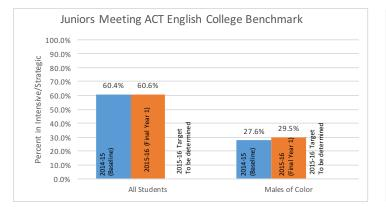
Priority: Each student prepared for life, college and career and to meaningfully contribute to their communities. Metric: **No metric set yet** 

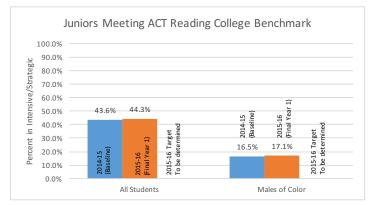
Targets: No targets set yet

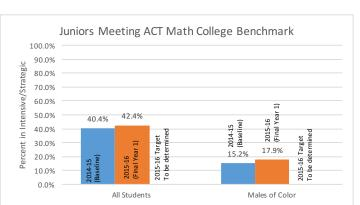
Juni	ors Demons	trating Colle	ge Readines	s on ACT En	glish	Juniors Demonstrating College Readiness on ACT M					lath
	All Students Males of Color			All Students			Males of Color				
Baseline	Year 1	Target	Baseline	Year 1	Target	Baseline	Year 1	Target	Baseline	Year 1	Target
2014-15*	2015-16	2016-17	2014-15*	2015-16	2016-17	2014-15*	2015-16	2016-17	2014-15*	2015-16	2016-17
60.4%	60.6%	TBD	27.6% 29.5% TBD		40.4%	42.4%	TBD	15.2%	17.9%	TBD	

\*Baseline data updated to include additional data (because targets are not yet set)

Junic	ors Demonst	rating Colle	ge Readines	s on ACT Rea	ading	
	All Students		Males of Color			
Baseline	Year 1	Target	Baseline	Year 1	Target	
2014-15*	2015-16 2016-17		2014-15*	2015-16	2016-17	
43.6%	44.3%	TBD	16.5%	17.1%	TBD	







Males of Color

Year 1

2015-16

12.9%

Target

2016-17

TBD

Juniors Demonstrating College Readiness on ACT Science

Baseline

2014-15\*

9.8%

Target

2016-17

TBD

All Students

Year 1

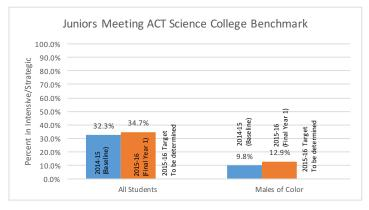
2015-16

34.7%

Baseline

2014-15\*

32.3%



#### Portland Public Schools Board Priority Metrics: **Completing Advanced Courses** Baseline (updated\*) and 2015-16 Final Data

Priority: Each student prepared for life, college and career and to meaningfully contribute to their communities.

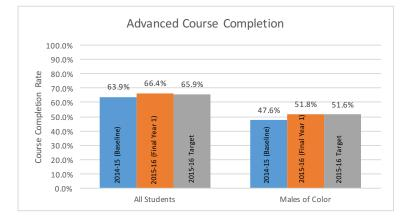
Metric: Increased participation and completion rates in advanced (college/career) programming, specifically AP, IB, Dual Credit and CTE in 11th and 12th grades.

Targets: 2015-16 2% point increase for all students and 4% point increase for males of color; 2016-17 2% point increase for all students and 4% point increase for males of color

	٨d٧	anced Cour	se Completi	on*		
	All Students		Males of Color			
Baseline	Year 1	Target	Baseline	Year 1	Target	
2014-15*	2015-16 2015-16		2014-15*	2015-16	2015-16	
63.9%	66.4%	65.9%	47.6%	51.8%	51.6%	

\*Includes all 11th and 12th grade students districtwide. Baseline and mid-year progress data include AP, IB and dual credit courses. *Baseline (2014-15) data were updated to include additional CTE data*.

Courses are counted as completed if students earned a D or better.



Portland Public Schools Board Priority Metrics: **DIBELS** Baseline (Updated\*) and 2015-16 Final Data

#### Priority:Create a system of quality education and supports to increase literacy rates for all children.

Metric: 80% of students in grades K-3 should be in core/benchmark as measured by DIBELS and IDEL by spring 2021.

Targets: Beginning in 2016-17, decrease the percent of students in strategic/intensive by 4% points per year for all students and by 8% points for males of color.

Kind	dergartners	in Strategic	or Intensive	on DIBELS/I	DEL				
	All Students		Males of Color						
Baseline	Year 1	Target	Baseline	Year 1	Target				
2014-15*	2015-16 2016-17		2014-15*	2014-15* 2015-16					
29.2% 33.8% 25.2% 45.5% 47.8% 37.5%									

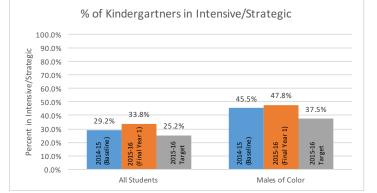
Baseline	Year 1	Target	Baseline	Year 1	Target					
2014-15*	2015-16	2016-17	2014-15*	2015-16	2016-17					
35.1% 38.1% 31.1% 46.4% 56.2%										
*Baseline data were update fall 2016. Reported results are										

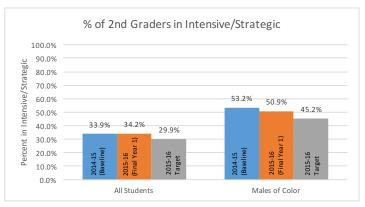
1st Graders in Strategic or Intensive on DIBELS/IDEL

\*Baseline data were update fall 2016. Reported results are from spring of each year.

2n	d Graders ir	n Strategic o	r Intensive o	on DIBELS/ID	EL	
	All Students		Males of Color			
Baseline	Baseline Year 1		Baseline	Year 1	Target	
2014-15*	2015-16 2016-17		2014-15*	2015-16	2016-17	
33.9%	34.2%	29.9%	53.2%	50.9%	45.2%	

\*Baseline data were update fall 2016. Reported results are from spring of each year.





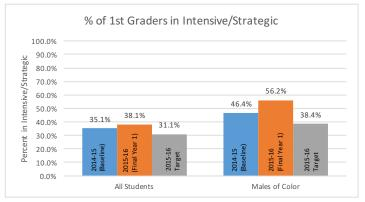
from spring of each year.

All Students

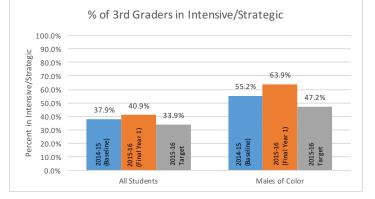
3r	d Graders ir	Strategic o	r Intensive o	on DIBELS/ID	EL		
	All Students		Males of Color				
Baseline	Year 1	Target	Baseline	Year 1	Target		
2014-15*	2015-16	2016-17	2014-15*	2015-16	2016-17		
37.9%	40.9%	33.9%	55.2%	63.9%	47.2%		

\*Baseline data were update fall 2016. Reported results are

from spring of each year.



Males of Color



#### Portland Public Schools Board Priority Metrics: **Kindergarten Attendance** Baseline and 2015-16 Final Data

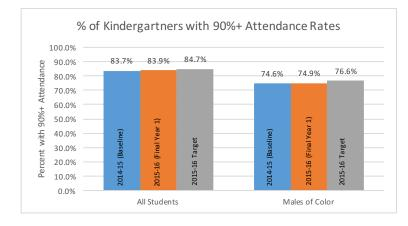
Priority: Create a system of quality education and supports to increase literacy rates for all children.

Metric: Increase the number if kindergartners who achieved good/acceptable rates of attendance (90% and above).

Targets: 2015-16 1% point increase for all students and 2% point increase for males of color; 2016-17 1% point increase for all students and 2% point increase for males of color

	Kindergartr	ners with 90	% or Better	Attendance		
	All Students		Males of Color			
Baseline	Progress*	Target	Baseline	Progress*	Target	
2014-15*	2015-16	2015-16	2014-15*	2015-16	2015-16	
83.7%	83.9%	84.7%	74.6%	74.9%	76.6%	
* • • • •				+h	- 14 -	

\*Mid-year progress is from the first of the year through 4/6/16.



#### Portland Public Schools

#### Board Priority Metrics: Smarter Balanced English Language Arts

Baseline (Updated\*) and 2015-16 Final Data

#### Priority: Create a system of quality education and supports to increase literacy rates for all children.

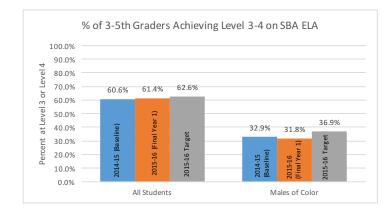
Metric: Students demonstrate mastery on common core standards in English Language Arts.

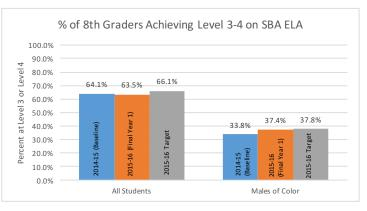
All students in grades 3-5 combined and grade 8 achieve Level 3 or 4 on Smarter Balanced ELA assessment.

Targets: 2015-16 2% point increase for all students and 4% point increase for males of color; 2016-17 2% point increase for all students and 4% point increase for males of color

Si	tudents in G	rades 3-5 Ea	arning Level	3 or 4 on SB	A	Students in Grade 8 Earning Level 3 or 4 on SBA					
All Students Males of Color			All Students			Males of Color					
Baseline*	Year 1	Target	Baseline*	Year 1	Target	Baseline*	Year 1	Target	Baseline*	Year 1	Target
2014-15*	2015-16	2015-16	2014-15*	2015-16	2015-16	2014-15*	2015-16	2015-16	2014-15*	2015-16	2015-16
60.6%	61.4%	62.6%	32.9%	31.8%	36.9%	64.1%	63.5%	66.1%	33.8%	37.4%	37.8%

\*Baseline data were updated to include Extended Assessment results as those tests are included in 2015-16 results.





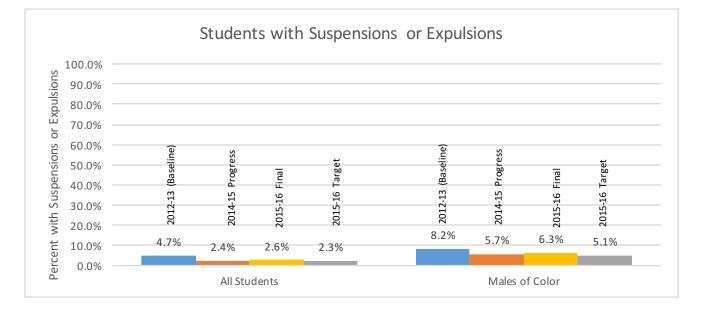
### Portland Public Schools Board Priority Metrics: **Exclusionary Discipline** Baseline and Mid-Year 2015-16 Update

Priority: Create a system of behavior supports that will reduce disproportionality in expulsions and suspensions.

Metric: Reduce disproportionality of exclusionary discipline.

Targets: 2015-16 Reduce overall exclusionary discipline by 50% and disproportionality for historically underserved students by 50% (2012-13 baseline) 2016-17 Reduce overall exclusionary discipline by 10% and reduce exclusionary discipline for males of color by 20% (2015-16 baseline)

Percent of Students with Expulsions or Out-of-School Suspensions							
All Students				Males of Color			
Baseline	Progress*	Final	Target	Baseline	Progress*	Final	Target
2012-13	2014-15	2015-16	2015-16	2012-13	2014-15	2015-16	2015-16
4.7%	2.4%	2.6%	2.3%	8.2%	5.7%	6.3%	5.1%

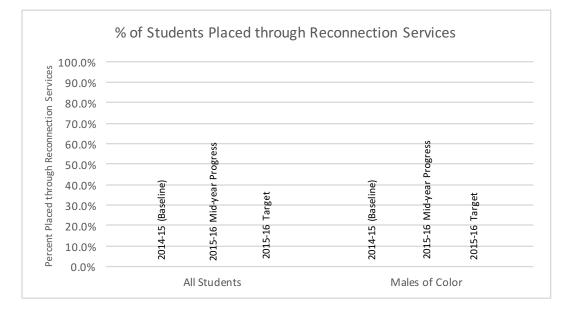


### Portland Public Schools Board Priority Metrics: **Reconnection Services** Baseline and Mid-Year 2015-16 Update

Priority: Each student prepared for life, college and career and to meaningfully contribute to their communities. Metric: Increase in the number of students who completed Reconnection Services Intake and are placed in a school. Targets: 2015-16 5% point increase.

Students Completing Reconnection Services and School Placement						
	All Students		Males of Color			
Baseline	Progress*	Target	Baseline	Progress*	Target	
2014-15*	2015-16	2015-16	2014-15*	2015-16	2015-16	

\*Mid-year progress is from the first of the year through 4/6/16.



#### Portland Public Schools

#### Board Priority Metrics: Graduation and Completion Rates

Baseline and Mid-Year 2015-16 Update

Priority: Each student prepared for life, college and career and to meaningfully contribute to their communities.

#### Metric: Acceleration in 4-year and 5-year graduation and completion rates

Target: 4-year - all students 4% point increase and males of color 8% increase; 5-year - all students 2% point increase and males of color 4% increase

4-Year Graduation Rate						
	All Students		Males of Color			
Baseline	Progress	Target	Baseline	Progress	Target	
2014-15*	2015-16	2015-16	2014-15*	2015-16	2015-16	
73.7%	Not Avail.	77.7%	59.5%	Not Avail.	67.5%	

5-Year Completion Rate						
	All Students			Males of Color		
Baseline	Progress	Target	Baseline	Progress	Target	
2014-15*	2015-16	2015-16	2014-15*	2015-16	2015-16	
81.4%	Not Avail.	83.4%	63.1%	Not Avail.	67.1%	

\*Students entering high school in 2011-12 formed the 2014-15 4-year graduating cohort.

\*\*Students entering high school in 2010-11 formed the

2014-15 5-year graduating cohort.

